


# Atlantic City Tourism Performance Indicators (AC-TPI) 2016 3rd Quarter





#### **Table of Contents**

#### Acknowledgements



## **Table of Figures**


/		
		18
/		,
	7 V 7	1 <
/		
		1 <
/		
		1 <
/		1 22
		12
/		
		1 <
/		**
	7 V 2	1 <
/		1 22
		1 ×
/		1 22
		12
/		
		1 <
/		2 12
	v v v v v v v v v	1 4
/		
		12
/		** **

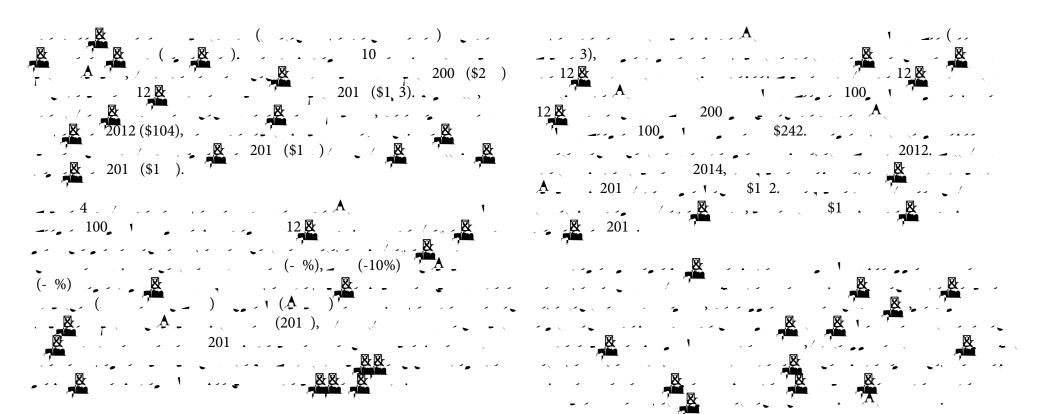
LLOY

ANY.



### Introduction







(2.3%).  A  (2.3%).  A  100  100  100  100  100  100  100

Non-Casino Lodging Performance in Atlantic County: Occupancy, Average Daily Rate (ADR) and Revenue per Available Room (RevPAR)





## September 2016 Atlantic City Tourism Performance Indicators (AC-TPI) Snapshot

